## FFT Monthly Summary: April 2020

STROUTS PLACE MEDICAL CENTRE

## Code: F84051



#### SECTION 1 **CQRS Reporting**

#### **CQRS** Reporting

FFT001	FFT002	FFT003	FFT004	FFT005	FFT006	FFT007	FFT008	FFT009	FFT010	FFT011	FFT012
1	1	0	0	0	0	0	0	0	2	0	0

Notes: 1. The CQRS Reporting table scores above should be entered directly as presented into the CQRS System. For further information please contact the CQRS service desk on 0800 440 2777 or email them at cqrsservicedesk@gdit.com. Please select the 'Data Submission' tab from the main menu.

#### SECTION 2 **Report Summary**

**Surveyed Patients:** 16

**Responses:** 

	Extremely Likely	Likely	Neither Likely nor Unlikely	Unlikely	Extremely Unlikely	Don't Know	Total
SMS - Autopoll	1	1	0	0	0	0	2
SMS - User Initiated							
Tablet/App							
Web/E-mail							
Manual Upload							
Total	1	1	0	0	0	0	2
Total (%)	50%	50%	0%	0%	0%	0%	100%

#### **Summary Scores**

#### **NHS Scoring Guidance**

Recent guidance issued by NHS England has confirmed the move away from the 'Net Promoter' scoring methodology to a simpler 'Percentage Recommended' and 'Percentage Not Recommended' method.

The percentage measures are calculated as follows:

extremely likely + likely Recommended (%) =  $\frac{1}{2}$ extremely likely + likely + neither + unlikely + extremely unlikely + don't know extremely unlikely + unlikely extremely likely + likely + neither + unlikely + extremely unlikely + don't know x 100 Not Recommended (%) =

For further information about the selection of the scoring method please see the NHS FFT Review published in June 2014 here:

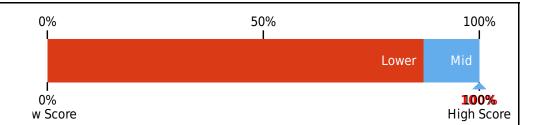
http://www.england.nhs.uk/ourwork/pe/fft/fft-test-review/

# **SECTION 3 Practice Scoring**



Your Score: 100%

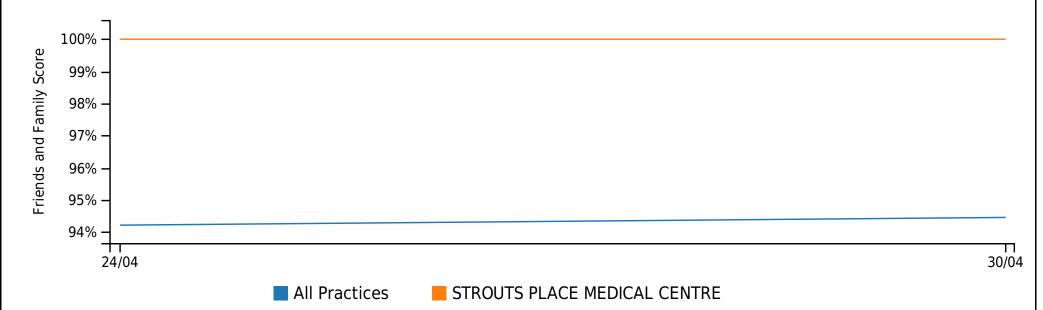
Percentile Rank: 100TH



Notes: 1. Display the 'Recommended' score and percentile for current reporting month.

- 2. Score calculated as per NHS requirements. See scoring guidance section.
- 3. Percentile represents how your 'recommended' score compares to all other practices managed by iPLATO. Your score of 100th percentile means your practice scored above 100% of all practices.

#### **Practice Score: 'Recommended' Comparison**



Notes: 1. Practice score comparison of 'recommended' scores only.

2. Score calculated as per NHS requirements. See scoring guidance section.

#### **Practice Score: 'Recommended' Demographic Analysis**

# Age < 25</th> 25 - 65 65 + All Practices 91% 93% 94% STROUTS PLACE MEDICAL CENTRE 0% 100% 0%

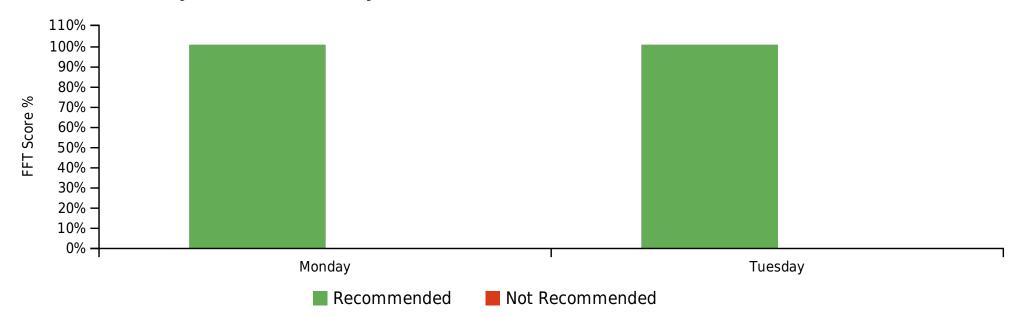




Notes: 1. Scores for current reporting month.

2. Score calculated as per NHS requirements. See scoring guidance section.

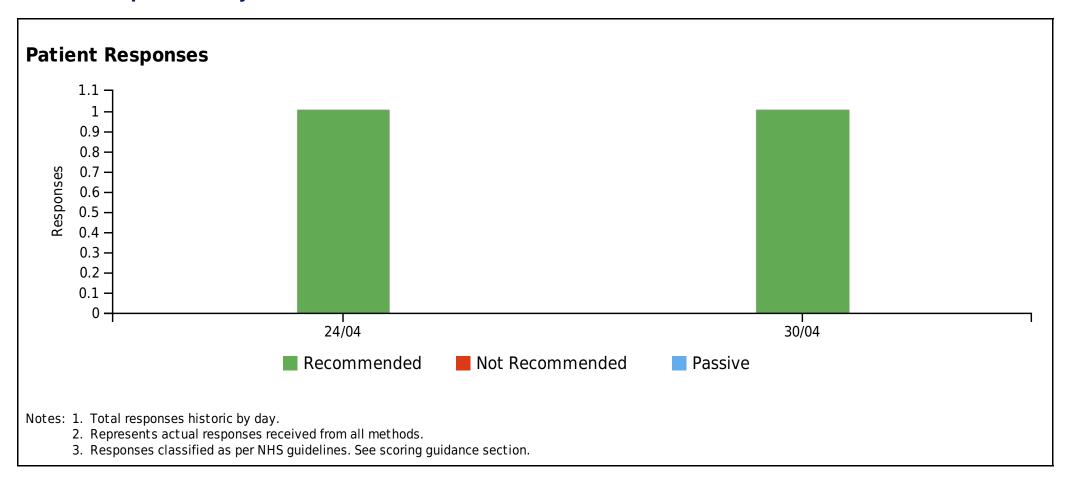
#### **Practice Score: Day of the Week Analysis**



Notes: 1. Practice performance by Day of the week. Represents actual score for all 'days' during reporting period.

2. Score calculated as per NHS requirements. See scoring guidance section.

# **SECTION 4 Patient Response Analysis**



### SECTION 5

## **Patient Free Text Comments: Summary**

Thematic	Tag Cloud	
Reception Experience 0	0	
Arrangement of Appointment 0	ent 0	
Reference to Clinician 0	0	
<ol> <li>Notes: 1. Thematic analysis for current repormonth.</li> <li>2. Thematic analysis covers the most discussed themes by analysing sentence fragements and is not an exhaustive analysis of all talking points.</li> <li>3. Tag cloud is rendered using the moused present participle verbs, geru verb, adverbs and adjectives where word frequency is reflected in text size.</li> </ol>	sis covers the most nes by analysing ments and is not an lysis of all talking dered using the most articiple verbs, gerund nd adjectives where the	friendly efficient clean concise

### **Patient Free Text Comments: Detail**

- Notes: 1. Free Text Comment received for current reporting month.
  2. Classification based on initial response to Q1 rather than content of message.
  3. Legend: Consent to publish comment / No consent to publish comment

#### Recommended

✓ It's clean, efficient, friendly, concise!

#### **Not Recommended**

**Passive**