FFT Monthly Summary: January 2020

STROUTS PLACE MEDICAL CENTRE

Code: F84051

SECTION 1 **CQRS Reporting**



CQRS Reporting

FFT001	FFT002	FFT003	FFT004	FFT005	FFT006	FFT007	FFT008	FFT009	FFT010	FFT011	FFT012
14	4	1	0	4	1	0	0	0	24	0	0

Notes: 1. The CQRS Reporting table scores above should be entered directly as presented into the CQRS System. For further information please contact the CQRS service desk on 0800 440 2777 or email them at cqrsservicedesk@gdit.com. Please select the 'Data Submission' tab from the main menu.

SECTION 2 **Report Summary**

Surveyed Patients: 141

Responses: 24

	Extremely Likely	Likely	Neither Likely nor Unlikely	Unlikely	Extremely Unlikely	Don't Know	Total
SMS - Autopoll	14	4	1	0	4	1	24
SMS - User Initiated							
Tablet/App							
Web/E-mail							
Manual Upload							
Total	14	4	1	0	4	1	24
Total (%)	58%	17%	4%	0%	17%	4%	100%

Summary Scores

NHS Scoring Guidance

Recent guidance issued by NHS England has confirmed the move away from the 'Net Promoter' scoring methodology to a simpler 'Percentage Recommended' and 'Percentage Not Recommended' method.

The percentage measures are calculated as follows:

extremely likely + likely Recommended (%) =extremely likely + likely + neither + unlikely + extremely unlikely + don't know extremely unlikely + unlikely extremely likely + likely + neither + unlikely + extremely unlikely + don't know x 100 Not Recommended (%) =

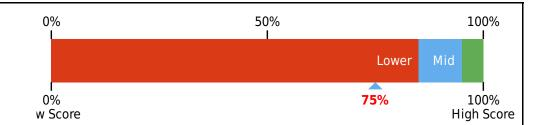
For further information about the selection of the scoring method please see the NHS FFT Review published in June 2014 here:

http://www.england.nhs.uk/ourwork/pe/fft/fft-test-review/

SECTION 3 Practice Scoring

Practice Score: 'Recommended' Rank

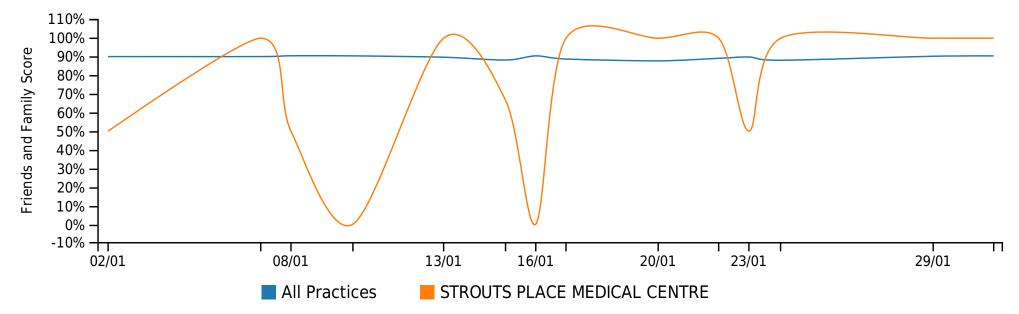
Your Score: 75%
Percentile Rank: 10TH



Notes: 1. Display the 'Recommended' score and percentile for current reporting month.

- 2. Score calculated as per NHS requirements. See scoring guidance section.
- 3. Percentile represents how your 'recommended' score compares to all other practices managed by iPLATO. Your score of 10th percentile means your practice scored above 10% of all practices.

Practice Score: 'Recommended' Comparison



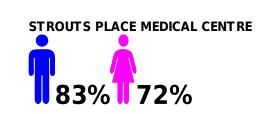
Notes: 1. Practice score comparison of 'recommended' scores only.

2. Score calculated as per NHS requirements. See scoring guidance section.

Practice Score: 'Recommended' Demographic Analysis

Age < 25</th> 25 - 65 65 + All Practices 83% 89% 93% STROUTS PLACE MEDICAL CENTRE 100% 67% 100%

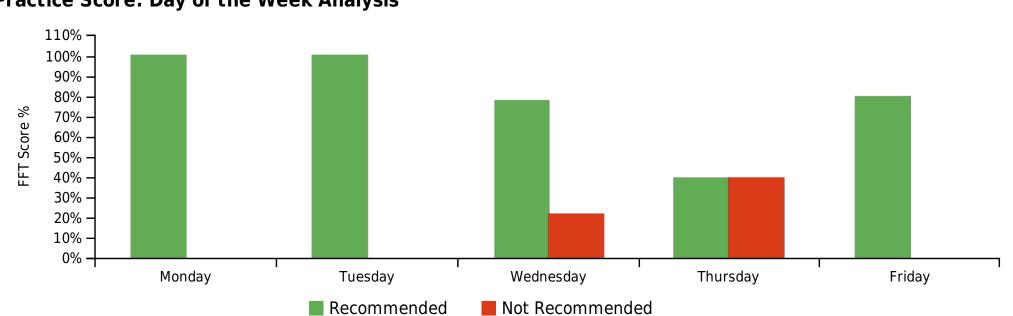




Notes: 1. Scores for current reporting month.

2. Score calculated as per NHS requirements. See scoring guidance section.

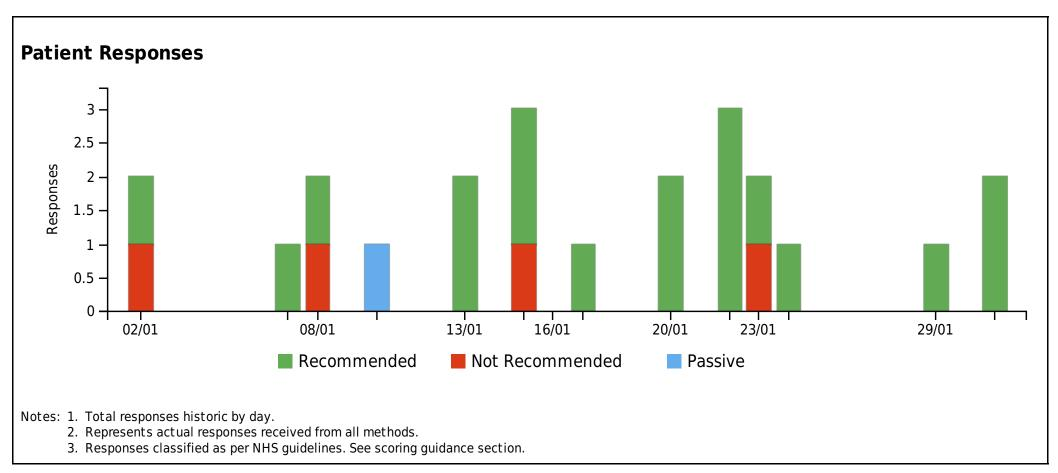
Practice Score: Day of the Week Analysis



Notes: 1. Practice performance by Day of the week. Represents actual score for all 'days' during reporting period.

2. Score calculated as per NHS requirements. See scoring guidance section.

SECTION **4 Patient Response Analysis**



SECTION 5

Patient Free Text Comments: Summary

Patient Free Text Comments: Detail

- Notes: 1. Free Text Comment received for current reporting month.
 - Classification based on initial response to Q1 rather than content of message.
 Legend: Consent to publish comment / No consent to publish comment

Recommended

- ✓ Excellent counter service and a brilliant doctor
- ✓ Confidence in doctors and staff
- ✓ Was well received and helpful
- ✓ I was treated well by the team.
- ✓ The friendly service from the nurse, she is allways friendly and nice towards me and my family

Not Recommended

- ✓I typed the wrong one! The service was excellent and I would be extremely likely to recommend you.
- ✓ Lack of professionalism and not supportive at all in any way

Passive

✓ When I go to pharmacy, not all my medicines come through. Then I have to phone GP. Then they put through again. This has happened on a regular basis. Gen⊚. Generally my experience at GP is good.@good.